LIGHT ON ENERGY LIGHT ON THE PLANET HIGH ON EFFICIENCY



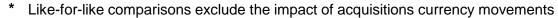
Annual General Meeting 9th May 2013



Financial Highlights



Revenue	€1,628.7m	5% -5% like-for-like*
Trading Profit**	€107.7m	+13% +6% like-for-like*
Trading Margin	6.6%	+40bps
Profit after tax	€74.7m	+19%
Basic EPS	43.9c	+18.3%
Free cash flow	€98.9m	+29%
Total dividend	12.25c	+11%



^{**} Pre-intangible amortisation



January – April 2013



Revenue up 10% to €520m

Insulated Panels	+31% (-5%)*
Insulation	-5%
Access Floors	+9%
Environmental	-22%

^{* (}pre-acquisition)

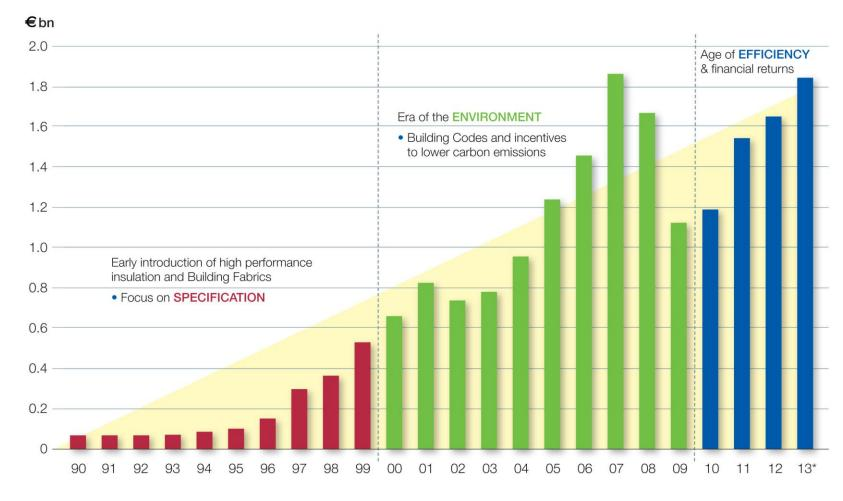
- Sluggish January February, improving momentum March April
- TK and Rigidal trading to plan



Revenue Profile (1990-2013)



CAGR 15%

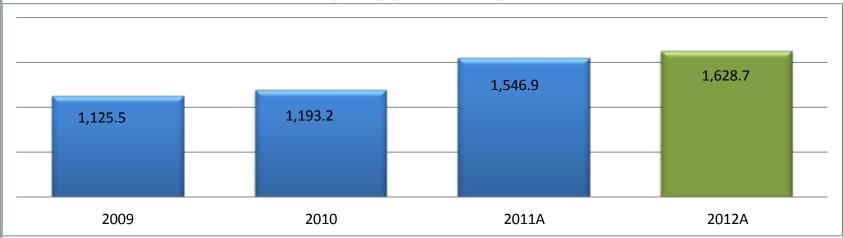




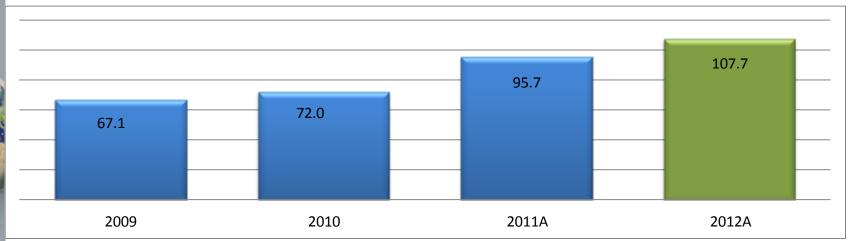
Financial Performance Since Trough



Revenue (€'m) (CAGR 10%)



Trading Profit (CAGR 13%)



^{*} Consensus 2013

ThyssenKrupp & Rigidal Acquisitons



- Total consideration ca. €76m, both acquired in quarter three 2012
- Continuing revenue of ca.€280m in 2013
- Earnings enhancing year one, plan to achieve Group average % margin by year three
- Significant increase in Group's commercial & manufacturing footprint. Germany, France, Hungary, Austria and UAE
- Key future growth zones for Kingspan

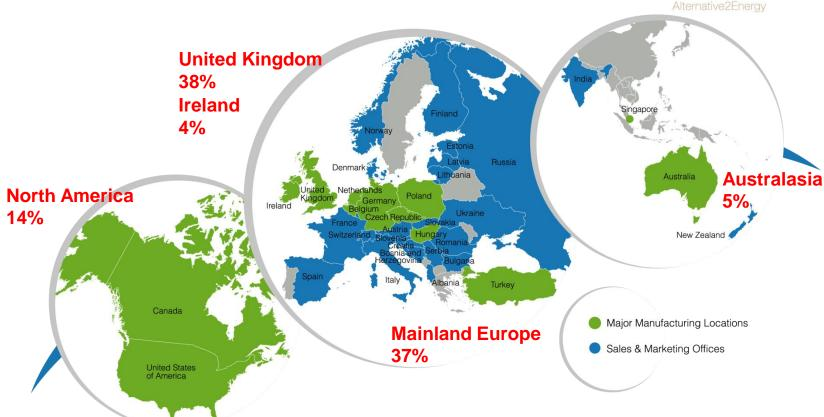


Airport Hotel, Berlin using Hoesch Siding façade Planeel®



Kingspan Global





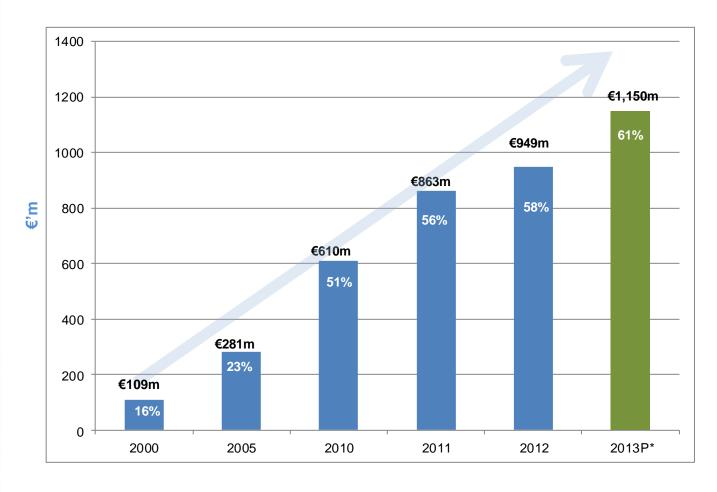


>70 Locations: 45 Manufacturing



Group Sales Outside UK/IRL







^{*} Plan

Innovation Pipeline



- Primary objective: Growing differentiation and competitive advantage advantage
- >40 active projects, annual spend ca. 1% turnover
- Ranging from continuous evolutionary developments, to fundamental advancements in basic materials
- Key projects:
 - Fire & Thermal Improvements (IPN QuadCore)
 - Optim-R (Next Generation Insulation)
 - Solar Integration PowerPanel® (Insulate & Generate)
 - Microwind, KW15
 - Access Floors product extension

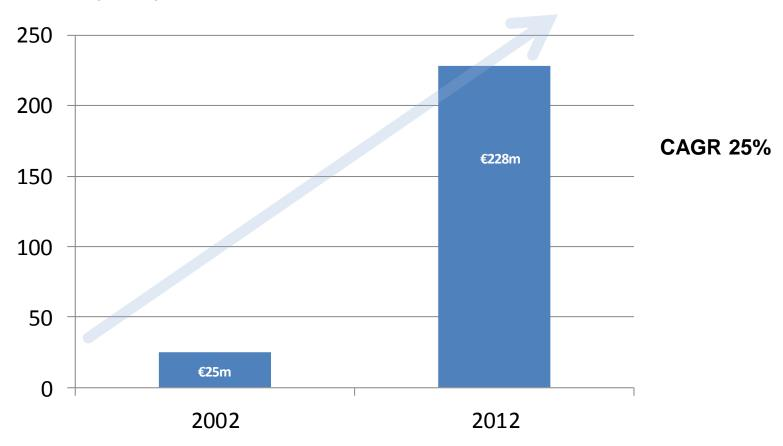




Innovation in Action



10 year organic growth of new/embryonic products*



^{*} includes Kooltherm®, Optim-R®, Benchmark®, Top Deck®, X Deck®



Penetration Potential

King	span.
	Energy

	2005A	2012A	2015F
Insulated Panels UK	55%	66%	75%
Insulated Panels NA	5%	9%	12%
Insulated Panels Germany	23%	38%	42%
Insulated Panels Australia	6%	9.5%	12%
Insulation Board UK	30%	36%	40%
Insulation Board Germany	5%	7%	8.5%
Insulation Board Australia	2%	6.5%	8%
Insulation Board CEE	0%	1.5%	3%



The Savings



WORLDWIDE, KINGSPAN BUILDING ENVELOPE INSULATION SYSTEMS HAVE SAVED

OVER

120
MILLION

MWh PER YEAR

EQUIVALENT TO

CLOSING

4.2

COAL FIRED POWER STATIONS

EACH YEAR

EQUIVALENT TO

SAVING

54.0

MILLION BARRELS OF OIL

EACH YEAR

EQUIVALENT TO

SWITCHING

4.1

MILLION HOUSES TO ZERO-CARBON

EACH YEAR

EQUIVALENT TO

TAKING

9.5

MILLION CARS OFF THE ROAD

EACH YEAR

Source: Aecom



Perth Arena, Australia using Kooltherm K12 Framing Board







Queen Alia Airport, Jordan using Rigidal Ziplok







Bad Salzungen Military, Germany using Kingspan Solar





Katsumata Centre, Australia using Benchmark











Alternative2Energy

Kingspan Group plc Dublin Road, Kingscourt, Co. Cavan, Ireland

> Telephone: +353 42 969 8000 Fax: +353 42 966 7501

Email: admin@kingspan.ie www.kingspan.com